s.73 Irrelevant information	
From:	
Sent:	Friday, 15 September 2023 12:28 PM
To:	Emmy Kubainski; Michelle Wellington (DPC)
Cc:	Emily Rubumski, Wichelie Weilington (B) C)
	RE: DPC Tracking - wave 4 questionnaire
Subject:	RE. DPC Tracking - wave 4 questionnaire
Thanks for confirming Emm	y. Hope you have a nice weekend!
From: Emmy Kubainski <em Sent: Friday, 15 September To:</em 	my.kubainski@premiers.qld.gov.au> 2023 10:51 AM  Michelle Wellington (DPC)
<michelle.wellington@prem< td=""><td>niers.qld.gov.au&gt;</td></michelle.wellington@prem<>	niers.qld.gov.au>
Cc:	
<b>Subject:</b> RE: DPC Tracking - v	wave 4 questionnaire
This Message Is From	an External Sender
This message came from ou	
, and the second	
This is approved.	
Thank you,	~ (9/3)~
Emmy Kubainski	
Emmy Kubainski W 07 3003 9145 M	7 (())
VV 07 3003 9143 IVI	
_	
From	
Sent: Friday, September 15,	
· ———	v.kubainski@premiers.old.gov.au>; Michelle Wellington (DPC)
<michelle.wellington@prem< th=""><th>niers.qld.gov.au&gt;</th></michelle.wellington@prem<>	niers.qld.gov.au>
Cc:	
Subject: RE: DPC Tracking -	wave 4 questionnaire
, and the second	
Hi Emmy,	
Thank you for sending this t	hrough. I've changed the scale slightly to match other questions in the survey – can you
please confirm this version	s final and approved for scripting?
^ ((	7/()
Thanks,	
From: Emmy Kubainski <em< td=""><td>my.kubainski@premiers.qld.gov.au&gt;</td></em<>	my.kubainski@premiers.qld.gov.au>
Sent: Friday, 15 September	
To:	Michelle Wellington (DPC)
<michelle.wellington@prem< td=""><td></td></michelle.wellington@prem<>	
Cc:	ner or springer range
Subject: RE: DPC Tracking - v	waye / questionnaire
Jubject. NL. DEC Hacking -	wave + questionnane

### This Message Is From an External Sender

This message came from outside your organization.



I have included the climate change question back in as well as this new question.

The purified recycled water question will only be asked of SE Qld residents.

Hopefully, I have highlighted correctly.

Many thanks Emmy

Emmy Kubainski W 07 3003 9145 M

_				- 1
F١	rn	'n	n	٠

Sent: Friday, September 15, 2023 8:35 AM

To: Emmy Kubainski <emmy.kubainski@premiers.qld.gov.au>; Michelle Wellington (DPC)

<michelle.wellington@premiers.qld.gov.au>

Cc:

Subject: RE: DPC Tracking - wave 4 questionnaire

Good morning Emmy,

Following up from our call, I've had a look at our previous covid key insights tracking work and believe this is the question you mentioned:

D5 This question asks you about purified recycled water (wastewater purified to a quality that exceeds current drinking water standards and can be used to replenish Wivenhoe Dam or other existing water supplies).

To what extent do you agree or disagree with the following statements about purified recycled water? Where 0 means 'Completely disagree', and 10 means 'Completely agree'.

Purified recycled water is a sustainable source of quality drinking water	1
[ASK IF Q3b Region = 1 SEQ] SHOW:	2
Purified recycled water is treated to a level of quality that exceeds current drinking water	
standards before it is piped to replenish Wivenhoe Dam	
[ASK IF Q3b Region = 2 ROQ] SHOW:	
Purified recycled water is treated to a level of quality that exceeds current drinking water	
standards before it is piped to repienish existing water supplies	
[ASK IF Q3b Region = 1 SEQ] SHOW.	3
Using purified recycled water to replenish the drinking water supply in Wivenhoe Dam	
makes sense during times of drought	
[ASK IF Q3b Region = 2 ROQ] SHOW:	
Using purified recycled water to replenish the drinking water supply in existing water	
supplies makes sense during times of drought	
[ASK IF Q3b Region = 1 SEQ] SHOW:	4
Using purified recycled water to replenish the drinking water supply in Wivenhoe Dam	
outside of drought makes sense to me	
[ASK IF Q3b Region = 2 ROQ] SHOW:	
Using purified recycled water to replenish the drinking water supply in existing water	
supplies outside of drought makes sense to me	
I would be comfortable drinking purified recycled water	5
I would be comfortable brushing my teeth with purified recycled water	6

[ASK IF Q3b Region = 1 SEQ] SHOW:  If South East Queensland were to experience a drought in the next 2-3 years, I would be comfortable with purified recycled water being added to my drinking water supply (via Wivenhoe Dam).  [ASK IF Q3b Region = 2 ROQ] SHOW:  If South East Queensland were to experience a drought in the next 2-3 years, I would be comfortable with purified recycled water being added to my drinking water supply (via existing water supplies).
Please let me know if you'd like it included for the upcoming wave, or if you'd like any changes made.
Cheers, s.73 lrr
From: Sent: Thursday, 14 September 2023 1:11 PM To: Emmy Kubainski < emmy.kubainski@premiers.qld.gov.au >; Michelle Wellington (DPC) < michelle.wellington@premiers.qld.gov.au >
Cc: Subject: RE: DPC Tracking - wave 4 questionnaire
Hi Emmy,
Thanks for confirming – I'll let our scripting team know. See you this afternoon!
Cheers,
From: Emmy Kubainski < emmy.kubainski@premiers.qld.gov.au > Sent: Thursday, 14 September 2023 12:16 PM To:
This Message Is From an External Sender
This message came from outside your organization.
Hi
No changes from us.
Let's keep as is.
Many thanks Emmy

### Emmy Kubainski (she/her)

Director, Reform and Delivery

Department of the Premier and Cabinet

P 07 3003 9145 M s.73 Irrelevant info

Level 29, 1 William Street, Brisbane QLD 4000 PO Box 15185, City East, QLD 4002





From

Sent: Tuesday, September 12, 2023 11:28 AM

To: Emmy Kubainski < emmy.kubainski@premiers.qld.gov.au >; Michelle Wellington (DPC)

<michelle.wellington@premiers.qld.gov.au>

Cc:

Subject: DPC Tracking - wave 4 questionnaire

Hi Emmy and Michelle,

I've attached a clean version of the questionnaire – please add any changes/updates you'd like for wave 4.

Cheers,



This office is based in Meanjin on land owned by the Turrbal people.

I pay my respects to their Elders past, present and emerging, and to their history and culture.

This email is intended only for the addressee. Its use is limited to that intended by the author at the time and it is not to be distributed without the author's consent. Unless otherwise stated, the State of Queensland accepts no liability for the contents of this email except where subsequently confirmed in writing. The opinions expressed in this email are those of the author and do not necessarily represent the views of the State of Queensland. This email is confidential and may be subject to a claim of legal privilege. If you have received this email in error, please notify the author and delete this message immediately

This email is intended only for the addressee. Its use is limited to that intended by the author at the time and it is not to be distributed without the author's consent. Unless otherwise stated, the State of Queensland accepts no liability for the contents of this email except where subsequently confirmed in writing. The opinions expressed in this email are those of the author and do not necessarily represent the views of the State of Queensland. This email is confidential and may be subject to a claim of legal privilege. If you have received this email in error, please notify the author and delete this message immediately

This email is intended only for the addressee. Its use is limited to that intended by the author at the time and it is not to be distributed without the author's consent. Unless otherwise stated, the State of Queensland accepts no liability for the contents of this email except where subsequently confirmed in writing. The opinions expressed in this email are those of the author and do not necessarily represent the views of the State of Queensland. This email is confidential and may be subject to a claim of legal privilege. If you have received this email in error, please notify the author and delete this message immediately



From: <u>Emmy Kubainski</u>

To: Michelle Wellington (DPC)

**Subject:** FW: DPC Tracking - wave 4 questionnaire **Date:** Friday, 15 September 2023 10:44:10 AM

Attachments: image002.png image004.png

image004.prig image005.png image006.png image007.png image008.png image009.png

image009.png 23-034653-01 DPC Longitudinal Research W4 v2.docx

image001.png

Hi Michelle

Below are the two new questions. Are you happy for this to go to scripting?

Many thanks

Emmy

### ASK ALL

Q1 To what extent are you concerned about the impact of climate change on the future of Queensland?

### {single}

#Climate change #

### [REVERSE ROWS for 50%]

Very concerned (V)	1
Fairly concerned	2
A little concerned	3
Not at all concerned	4
I don't know enough about climate change [anc'to]	5
I don't believe climate change is occurring [acchar]	6

### ASK IF SQ3A = 1 (SEQ)

Q47. This question asks you aboy **The recycled water** (wastewater purified to a quality that exceeds current drinking water standards and can be use (Corsplenish Wivenhoe Dam or other existing water supplies).

To what extent do you agree of disagree with the following statements about purified recycled water?

### [REVERSE ROWS for 50%]

		Strongly	Somewhat	Neither agree	Somewhat	<b>Strongly</b>	Don't
	10-	Agree	Agree	nor disagree	Disagree	Disagree	know
1	Purified recycled water is a	1	2	3	4	5	99
	sustainable source of quality						
	drinking water						
2	Purified recycled water is	1	2	3		<mark>5</mark>	99
	treated to a level of quality that						
	exceeds current drinking water						
	standards before it is piped to						
	replenish Wivenhoe Dam						
3	Using purified recycled water to	1	2	3	4	5	99

	and anish the drinking water	I	I						
	replenish the drinking water supply in Wivenhoe Dam makes								
	sense during times of drought								
4	Using purified recycled water to	<u> </u>	2	<u> </u>		5 99			
_	replenish the drinking water	_	-	_					
	supply in Wivenhoe Dam outside								
	of drought makes sense to me								
<mark>5</mark>	I would be comfortable drinking	1	2	3	4	5 99			
	purified recycled water								
<mark>6</mark>	I would be comfortable brushing	1	2	3	4	5 99			
	my teeth with purified recycled								
	<mark>water</mark>					h)			
7	If South East Queensland were	1	2	3	4	99			
	to experience a drought in the								
	next 2-3 years, I would be								
	comfortable with purified					/			
	recycled water being added to my drinking water supply (via				$\wedge$				
	Wivenhoe Dam).			_	4/				
	wwellinge Dairij.								
					>				
Emr	ny Kubainski				~				
<b>W</b> 0	<sub>7 3003 9145 M</sub> s.73 Irrelevant								
Fro	m:								
Sen	t: Friday, September 15, 2023	10:14 AM							
	Emmy Kubainski <emmy.kuba< th=""><th></th><th>ers.qld.gov.au</th><th>; Michelle We</th><th>llington (DPC)</th><th></th></emmy.kuba<>		ers.qld.gov.au	; Michelle We	llington (DPC)				
	chelle.wellington@premiers.q								
Cc:			(())						
Sub	ject: RE: DPC Tracking - wave	1 questionna	ire			_			
		<	4						
Hi E	mmy,								
			) P						
Tha	nk you for sending this throug	n. I've chang	ed the scale s	ightly to match	other questio	ns in the survey –			
can	you please confirm this versio	n is final and	l approved for	scripting?					
		$(\bigcirc)$							
Tha	nks,	77//							
		(O)							
		)							
Fro	<b>m:</b> Emmy Kubainski <u>emmy ku</u>	/ bainski@pre	emiers.ald.gov	.au>					
	t: Friday, 15 September 2023 S								
To:	<a href="mailto:smithelle.wellington@premiers.qld.gov.au">michelle.wellington@premiers.qld.gov.au</a>								
To:		ld.gov.au>							
< <u>m</u>		ld.gov.au>							
< <u>m</u> Cc:	chelle.wellington@premiers.q		uire						
< <u>m</u> Cc:			iire						
< <u>m</u> Cc:	chelle.wellington@premiers.q		iire						
<m Cc: Sub</m 	ject: RE: DPC/fracking - wave	1 questionna							
<m Cc: Sub</m 	ject: RE: DPC fracking - wave 4	4 questionna	er						
<m Cc: Sub</m 	ject: RE: DPC/fracking - wave	4 questionna	er						
<m Cc: Sub</m 	ject: RE: DPC fracking - wave 4	4 questionna	er						

I have included the climate change question back in as well as this new question.

The purified recycled water question will only be asked of SE Qld residents.

Hopefully, I have highlighted correctly.

Many thanks Emmy

**Emmy Kubainski** w 07 3003 9145 M s.73 Irrelevar

From

Sent: Friday, September 15, 2023 8:35 AM

To: Emmy Kubainski <<u>emmy.kubainski@premiers.qld.gov.au</u>>; Michelle Wellington (DPC <michelle.wellington@premiers.qld.gov.au>

Cc:

Subject: RE: DPC Tracking - wave 4 questionnaire

Good morning Emmy,

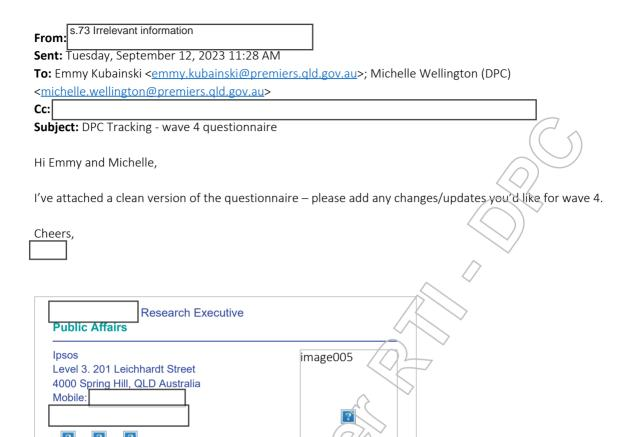
Following up from our call, I've had a look at our previous covid key insights tracking work and believe this is the question you mentioned:

D5 This question asks you about purified recycled water (wastewater purified to a quality that exceeds current drinking water standards and can be used to replenish Wivenhoe Dam or other existing water supplies).

To what extent do you agree or disagree with the following statements about purified recycled water? Where 0 means 'Completely disagree', and 10 means 'Completely agree'.

Purified recycled water is a sustainable source of quality drinking water	1
[ASK IF Q3b Region = 1 SEQ] SHOW:	2
Purified recycled water is treated to a level of quality that exceeds current drinking water	
standards before it is piped to replenish Wivenhoe Dam	
[ASK IF Q3b Region = 2 ROQ] SHOW:	
Purified recycled water is treated to a level of quality that exceeds current drinking water	
standards before it is piped to replenish existing water supplies	
[ASK IF Q3b Region = 1 SEQ] SHOW:	3
Using purified recycled water to replenish the drinking water supply in Wivenhoe Dam	
makes sense during times of drought	
[ASK IF Q3b Region = 2 ROQ] SHOW:	
Using purified recycled water to replenish the drinking water supply in existing water	
supplies makes sense during times of drought	
[ASK IF Q3b Region = 1 6FQ]/SHOW:	4
Using purified recycled water to replenish the drinking water supply in Wivenhoe Dam	
outside of drought makes sense to me	
[ASK IF Q3b Region = 2 RØQ] SHOW:	
Using purified recycled water to replenish the drinking water supply in existing water	
supplies outside of drought makes sense to me	
I would be comfortable drinking purified recycled water	5
I would be comfortable brushing my teeth with purified recycled water	6
[ASK IF Q3b Region = 1 SEQ] SHOW:	7
If South East Queensland were to experience a drought in the next 2-3 years, I would be	
comfortable with purified recycled water being added to my drinking water supply (via	
Wivenhoe Dam).	
[ASK IF Q3b Region = 2 ROQ] SHOW:	
If South East Queensland were to experience a drought in the next 2-3 years, I would be	
comfortable with purified recycled water being added to my drinking water supply (via	

existing water supplies).					
Please let me know if you'd like it included for the upcoming wave, or if you'd like any changes made.					
Cheers, s.73 Irrele					
From:  Sent: Thursday, 14 September 2023 1:11 PM  To: Emmy Kubainski <emmy.kubainski@premiers.qld.gov.au>; Michelle Wellington (DPC)  <michelle.wellington@premiers.qld.gov.au>  Cc:  Subject: RE: DPC Tracking - wave 4 questionnaire  Hi Emmy,</michelle.wellington@premiers.qld.gov.au></emmy.kubainski@premiers.qld.gov.au>					
Thanks for confirming – I'll let our scripting team know. See you this afternoon!  Cheers,					
From: Emmy Kubainski <emmy.kubainski@premiers.qld.gov.au> Sent: Thursday, 14 September 2023 12:16 PM To:    Michelle Wellington (DPC)  <michelle.wellington@premiers.qld.gov.au> Cc: Subject: RE: DPC Tracking - wave 4 questionnaire</michelle.wellington@premiers.qld.gov.au></emmy.kubainski@premiers.qld.gov.au>					
This Message Is From an External Sender  This message came from outside your organization.					
No changes from us.  Let's keep as is.					
Many thanks Emmy					
Emmy Kubainski (she/her) Director, Reform and Delivery Department of the Premier and Cabinet  P 07 3003 9145 M  Level 29, 1 William Street, Brisbane QLD 4000 PO Box 15185, City East, QLD 4002					



This office is based in Meanjin on land owned by the Turrbal people.

www.ipsos.com

I pay my respects to their Elders past, present and emerging, and to their history and culture.

This email is intended only for the addressee. Its use is limited to that intended by the author at the time and it is not to be distributed without the author's consent. Unless otherwise stated, the State of Queensland accepts no liability for the contents of this email except where subsequently confirmed in writing. The opinions expressed in this email are those of the author and do not necessarily represent the views of the State of Queensland. This email is confidential and may be subject to a claim of legal privilege. If you have received this email in error, please notify the author and delete this message immediately. This email is intended only for the addressee. Its use is limited to that intended by the author at the time and it is not to be distributed without the author's consent. Unless otherwise stated, the State of Queensland accepts no liability for the contents of this email except where subsequently confirmed in writing. The opinions expressed in this email are those of the author and do not necessarily represent the views of the State of Queensland. This email is confidential and may be subject to a claim of legal privilege. If you have received this email in error, please notify the author and delete this message immediately



Job book Number	23-034653-01		
Job Name	Longitudinal Research		
Client	Queensland Department of Premier and Cabinet		
Date	15/09/23		
Version Number	2		
Authors	s.73 Irrelevant information Emmy Kubainski		

### **Objectives:**

- Gain insights about a range of issues facing everyday Queenslanders.
- Examine Queenslanders views and ongoing response to the government's updated Objectives for the Community:
  - o Good, secure jobs in our traditional and emerging industries
  - o Deliver even better services right across Queensland
  - Protect and enhance our Queensland lifestyle as we grow, including creating opportunities for First Nations Queenslanders to thrive in modern Queensland.
- Identify any issues, concerns and/or potential barriers to success to future policy direction as the government drives its forward agenda of growth and prosperity.
- Identifying opportunities to create and sustain value for government and its stakeholders with insights that
  may help inform and/or enable policies/programs/services to be tailored and targeted to the needs of the
  community.

# **Questionnaire Map:**

1.	SCREENER QUESTIONS	5
2.	General perceptions of Queensland	8
3.	Cost of living	10
4.	Housing	12
5.	Finances and Economy	13
6.	Education	13
7.	First Nations	14
8.	Crime and Safety	15
9.	Energy and Environment	17
10.	Planning for the future	21
11.	Health and wellbeing	21
12.	DEMOGRAPHICS	24


### Sample Requirements:

N=1,200 Queensland residents aged 18+

### Quotas:



TOTAL	n=1,200
GENDER	
Female	612
Male	588
AGE	
18-29	243
30-54	517
55+	440
REGION	MIN
South East Qld	440
North Qld	150
Far North Qld	150
Wide Bay	120
Darling Downs	120
Central Qld	120
West Queensland / Outback	20



# Key:

Name and Label	##	ie #SQ3i. Age#
Question type	{}}	(SINGLE)
		{MULTIPLE}
		{INTEGER (RANGE 16-64)}
	4	{DECIMAL (RANGE 16.5 - 63.5)}
		{TEXT (RANGE 10-20)}
Question Filter/Routing	<&	I.E. < ASK IF Q1 = 1>
Programming instructions		I.E. [ RANDOMISE STATEMENTS]
Changes	HIGHLIGHT	CHANGED
	<b>(</b> )	ADDED
		REMOVED
(10)		OLD QUESTION

# 'Other category' variables:

VARIABLE	VALUE
Other (please specify)	96
None of these	97
Prefer not to say	98
Not sure/Don't know	99
Question not applicable	95



# **Changes:**

Wave	Added	Changed / updated	Removed
2	SQ6, Q39, Q40, Q41	Q33 (added code 0) Q9 (added codes 4 & 5, updated logic)	Q10
3	Q42, Q43, Q44, Q45, Q46		Q3, Q21-25, Q30-33
4	Q21, Q47		





### Introduction

### [STANDARD SHORT INTRODUCTION]

### Begin the survey

<BUTTON LINK TO 'Your Privacy'>

We would like you to take part in a survey about a range of issues facing Queenslanders. losos is conducting this survey on behalf of the Queensland Government.

The survey asks about your experiences and opinions, in relation to current issues facing Queenslanders. The answers you give help the Queensland Government to better understand and plan for the needs of Queenslanders.

The survey will take around 15 minutes to complete depending on your answers. You can stop at any time (by closing your window) and resume later (by re-clicking the link in your invitation email).

Your responses will be anonymous, and end-users of the research will not be able to identify you in the data unless you indicate otherwise at the end of the survey. The information you provide will only be used for research purposes.

For more information about your privacy please click HERE <a href="https://www.ipsos.com/en-au/privacy-aus">https://www.ipsos.com/en-au/privacy-aus</a>

To change an answer for questions with a single choice, click on a different button. For questions with multiple choices (tick boxes), click again on your original answer to clear the box and make a new choice. Sometimes you will need to scroil across or down the page to see all of the possible answers.

To begin the survey click the 'NEXT' button below.

ONLY HAVE NEXT BUTTON
NO STOP OR PREVIOUS BUTTONS

IF RESPONDENT CLICKS NEXT AT ANY POINT IN SURVEY, WITHOUT ENTERING A RESPONSE, SHOW BELOW POP-UP TEXT BOX:

-----[TERMINATION TEXT] ------

### **Termination script:**

Please select an answer.

Thank you for agreeing to take part in the survey. Unfortunately, you are not one of the people we are looking for in this survey, but we appreciate your time.

-----[TERMINATION TEXT] ------

DPC tracker 23-24

© 2023 Ipsos Public Affairs

4



#### **SCREENER QUESTIONS** 1.

Which of the following best describes how you think of yourself?

**{SINGLE RESPONSE}** 

#SQ1 Gender#

Male	1	CONTINUE
Female	2	CONTINUE
In another way	3	CONTINUE
Prefer not to say	98	CONTINUE

-[NEW SCREEN] -

SQ2	YEAR/MONTH.	What is your	date of birth?
{VALUE}	}		

#SQ2 Age#

Ш '	YEAR
-----	------

- \_ 1910 1910
- **2015** 2015
- \_1 January \_2 February
- \_3 March 4 April
- 5 May

- \_8 August
- \_ 9 September
- \_11 November
- \_12 December

[IF UNDER 18 TERMINATE. OTHERWISE, CONTINUE.] [RECORD AGE INTO THE FOLLOWING HIDDEN SCALE]

17 years or under	2 [TERMINATE]
18-29 years	3
30-39 years	4
40-49 years	5
50-59 years	6
60+ years	7



[NEW SCREEN]	
SQ3 And what is the postcode where you live? {SINGLE RESPONSE} #SQ3 Geography#	
[RECRUIT TO QUOTA, TERMINATE IF NOT QUEENSLAND]	
[RECORD REGION INTO THE FOLLOWING HIDDEN SCALE FROM POSTCODE]	5)
	SQ3a Region
SEQ 1	1
ROQ 2	2

[RECORD REGION INTO THE FOLLOWING HIDDEN SCALE FROM POSTCODE]

		SQ3b Region
South East Qld		1
North Qld		2
Far North Qld		3
Wide Bay		4
Darling Downs		5
Central Qld	(7/\)	6
West Queensland / Outback		7

**SQ4.** Which of the following best describes your household? {SINGLE}

#HouseholdComposition#

I live with my parent(s)	1
I live with friends/strangers	2
I live alone	3
I live with my partner	4
I live with my partner and child(ren)	5
I am a single parent and live with my child(ren)	6
I live with my partner and child(ren) and other family	7
I live with my child(ren) and other family	8
Other household type [SPECIFY]	96
Prefer not to say	98

### <ASK IF SQ4 = 5-8>

**SQ5.** You mentioned that you live with your child(ren). How old are they? *Please select all ages that apply.* {MULTIPLE}

#Childage#



Under 5 years	1
5-11 years	2
12-17 years	3
18+ years	4
Prefer not to say [ANCHOR] [EXCLUSIVE]	98

**SQ6.** The following question is to verify that you are a real person. Please select the image displaying a traffic light.

{SINGLE} #Validation#

### [RANDOMISE. DISPLAY IMAGES AS CODES]

Code 1	~ </th <th>1 [TERMINATE]</th>	1 [TERMINATE]
Code 2		2 [TERMINATE]
Code 3		3 [TERMINATE]
Code 4		4 [TERMINATE]
Code 5		5 [CONTINUE]
Code 6		6 [TERMINATE]
Couldn't see images		7 [TERMINATE]



# 2. GENERAL PERCEPTIONS OF QUEENSLAND

Q1 From the following list, please select the top three most important issues facing you or your household at the moment.

{MAX 3 RESPONSES}

**#PRIORITIES #** 

### [RANDOMISE ORDER]

Cost of living	1
Housing availability and affordability	2
Access to affordable and quality healthcare	3
Crime and safety	4
Finding a job that meets your financial needs	5
Social cohesion (e.g. acceptance of multiculturalism, religious groups living in harmony etc)	6
Personal wellbeing	7
Having a government that serves the needs of Queenslanders	8
Building infrastructure such as schools, hospitals, public housing and roads	9
Recognition of First Nations	10
Support for the local economy and small business	11
Access to affordable and reliable public transport	12
Access to education and training	13
Climate change	14
Natural disasters (bushfires, flood and drought)	15
Other [OTHER SPECIFY]	96
None of these [ANCHOR] [EXCLUSIVE]	97
Don't know [ANCHOR] [EXCLUSIVE]	99

### **ASK ALL**

Q2 How satisfied or dissatisfied are you with the Queensland State Government's performance in each of the following areas?

**{SINGLE PER ROW}** 

#Governmentperformance#

[RANDOMISE ROWS, REVERSE COLUMNS FOR 50%]

**DISPLAY AS CAROUSEL** 

<		Very satisfied	Fairly satisfied	Neither satisfied nor dissatisfied	Fairly dissatisfied	Very dissatisfied	Don't know
1	Easing the cost of living	1	2	3	4	5	99
2	Making housing more affordable	1	2	3	4	5	99
3	Making more homes and land available	1	2	3	4	5	99



4	Delivering quality healthcare services	1	2	3	4	5	99
5	Delivering quality education and training	1	2	3	4	5	99
6	Being a trustworthy government	1	2	3	4	5	99
7	Managing population and economic growth	1	2	3	4	5	99
8	Creating jobs for Queenslanders	1	2	3	4	5	99
9	Maintaining a quality lifestyle for Queenslanders	1	2	3	4	5	99
10	Building local infrastructure (such as schools, hospitals, public housing and roads)	1	2	3	4	5	99
11	Managing natural disaster and emergency preparedness	1	2	3	4	5	99
12	Tackling climate change	1	2	3	4	5	99
13	Tackling crime	1	2	3	4	5	99

### **ASK ALL**

Q42.In general, how optimistic or pessimistic are you about the future of:

{SINGLE PER ROW}

[RANDOMISE ROWS, REVERSE COLUMNS FOR 50%]

		Very optimistic	Fairly optimistic	Neither optimistic nor pessimistic	Fairly pessimistic	Very pessimistic	Don't know
1	Australia	1	2	3	4	5	99
2	Queensland	10 p	2	3	4	5	99
3	Your region	1	2	3	4	5	99

# Q3 To what extent do you agree or disragree that Queensland is headed in the right direction?

{SINGLE}

[REVERSE ROWS FOR 50%]

Strongly Agree	1
Somewhat Agree	2
Neither agree nor disagree	3
Somewhat Disagree	4
Strongly Disagree	5
Don't know [ANCHOR]	99



### 3. COST OF LIVING

Q4 How concerned are you about the rising cost of living?

{SINGLE RESPONSE}

#Cost of living #

### [REVERSE 1-4 FOR 50%]

Very concerned	1
Fairly concerned	2
A little concerned	3
Not at all concerned	4
Don't know [ANCHOR] [EXCLUSIVE]	99

### **ASK ALL**

Q5 Below is a list of issues that are impacted by the rising costs of living. Which **three** of the following issues affect you the most?

{MAX THREE RESPONSES}

#Cost of living issues#

### [RANDOMISE]

Fuel prices	1
Weekly groceries	2
Paying rent	3
Mortgage repayments	4
Childcare costs	5
Going on holidays	6
School fees	7
Eating out	8
Insurance	9
Utility payments such as electricity and water	10
Other [SPECIFY] [ANCHOR]	96
Don't know [ANCHOR] [EXCLUSIVE]	99

### **ASK ALL**

Q39. Please select up to three items from the following list that you believe have contributed the most to the rising cost of living.

{MAX 3 RESPONSES}

[RANDOMISE]

Climate change	1
War in Ukraine	2
Housing pressures	3
Natural disasters	4
Federal Government policies	5



State Government policies	6
Low unemployment	7
Overseas markets	8
Other [SPECIFY] [ANCHOR]	96
Don't know [ANCHOR] [EXCLUSIVE]	99

**Q43.** When it comes to easing the cost of living, which level of government do you believe has most responsibility for providing assistance for:

{SINGLE PER ROW}

[RANDOMISE ROWS, REVERSE COLUMNS FOR 50%]

**DISPLAY AS CAROUSEL** 

		Local	State	Federal	Don't
		Government	Government	Government	know
1	Fuel prices	1	2	3	99
2	Weekly groceries	1	2	3	99
3	Rental assistance	1 (()	2	3	99
4	Housing affordability	1	2	3	99
5	Housing availability	45	2	3	99
6	Childcare costs		2	3	99
7	Utility payments (e.g., electricity, water)	9	2	3	99
8	Help with the cost of schooling	<b>\)</b> 1	2	3	99
9	Public transport	1	2	3	99
10	Sport and recreation	1	2	3	99
11	Medical and disability support	1	2	3	99
12	Motor vehicle / registration and licencing	1	2	3	99

Q44. Please rate the extent to which you agree or disagree with the following statements:

{SINGLE PER ROW}

[RANDOMISE ROWS, REVERSE COLUMNS FOR 50%]

DISPLAY AS CAROUSEL

		Strongly Agree	Somewhat Agree	Neither agree nor disagree	Somewhat Disagree	Strongly Disagree	
1	I can regularly afford to pay my bills.	1	2	3	4	5	99
2	I can regularly afford to buy groceries.	1	2	3	4	5	99
4	I am still able to put money aside for savings despite the rising cost of living.	1	2	3	4	5	99



**Q46**. Have you sought government assistance to respond to cost-of-living pressures within the last 12 months? {SINGLE}

Yes		1
No		2
Don't know	$\overline{}$	99

### 4. HOUSING

In this next section we would like to ask you about your views on housing in Queensland.

### **ASK ALL**

Q6 How do you feel about your current housing situation? {SINGLE}

Very secure		1
Fairly secure		2
Neither secure nor insecure		3
Fairly insecure		4
Very insecure	A	5
Don't know [ANCHOR] [EXCLUSIVE]		99

### **ASK ALL**

Q7 Whether you have a mortgage or are paying for a private rental, which statement best applies to you? {SINGLE}

**#HOUSING COSTS#** 

My mortgage/rent payment is equal to or less than 30% of the household income	1
My mortgage/rent payment is greater than 30% of the household income	2
I don't have mortgage or rent payments	3
Don't know [ANCHOR] [EXCLUSIVE]	99

### **ASK ALL**

**Q40.** Please select up to three items from the following list that you believe have contributed the most to the housing shortage.

[RANDOMISE]

Rising interest rates	1
Lack of government investment in housing	2
Government rules and regulations (e.g., around construction, tiny homes, investment tax benefits)	3
Increase in short term holiday letting services (e.g., Airbnb)	4
Vacant homes not being offered for rent	5
Investors buying multiple properties	6



Slower construction due to materials shortage	7
Lack of land supply	8
Lack of properties being built	9
Increases in migration to Queensland	10
Natural disasters (e.g., fire and flood)	11
Lack of acceptance of medium/high density housing	12
Other [SPECIFY] [ANCHOR]	96
Don't know [ANCHOR] [EXCLUSIVE]	99

### 5. FINANCES AND ECONOMY

### **ASK ALL**

Q8 Do you think your personal financial circumstances have gotten beffer, worse or stayed the same, compared to this time last year?

**{SINGLE}** 

#FINANCIALCHANGE#

### [REVERSE ROWS 1-3 FOR 50%]

Gotten better		1
Gotten worse	~ ( <i>V</i> / <i>S</i> )	2
Stayed the same		3
Don't know [ANCHOR]		99

#### ASK ALI

**Q41.** Are you aware of the Queensland Government \$550 cost of living energy rebate announced in the recent State budget?

{SINGLE}

Yes		1
No	(%)	2
Don't know		99

### 6. EDUCATION

Q9 Please indicate to what extent do you agree or disagree with the following statements. {SINGLE RESPONSE PER ROW}

[RANDOMISE ROWS, REVERSE COLUMNS FOR 50%]

**DISPLAY AS CAROUSEL** 

Strongly Agree	Somewhat Agree	Neither agree nor	Somewhat Disagree	Strongly Disagree	Don't know
		disagree			



1	<a <a="" href="&lt;a href=">a href="<a <a="" href="&lt;a&gt;a href=">a href="<a <a="" href="&lt;a&gt;a href=">a href="<a <a="" href="&lt;a&gt;a href=">a href="<a>a href="</a></a></a></a></a></a></a></a></a></a></a></a></a></a></a></a></a></a></a></a></a></a></a></a></a></a></a></a></a></a></a></a></a></a></a></a></a></a></a></a></a></a></a></a></a></a></a></a></a></a></a></a></a></a></a></a></a></a></a></a></a></a></a></a></a></a></a></a></a></a></a></a></a></a></a></a></a></a></a></a></a></a></a></a></a></a></a></a></a></a></a></a></a></a></a></a></a></a></a></a></a></a></a></a></a></a></a></a></a></a></a></a></a></a></a></a></a></a></a></a></a></a></a></a></a></a></a></a></a></a></a></a></a></a></a>	1	2	3	4	5	99
2	I have access to development and training opportunities in my local area	1	2	3	4	5	99
3	<a>ASK IF CODE 2 or 3 AT SQ5 (children aged 5-17)&gt; I am satisfied with education options in my local area</a>	1	2	3	4	5	99
4	Training and development opportunities in my local area have helped me get a job or improve my employment status	1	2	3	4	5	99
5	Training and development opportunities in my local area are relevant to the jobs available nearby	1	2	3	4	5	99

### 7. FIRST NATIONS

#### <ASK ALL>

Q10To the best of your knowledge, what does an Indigenous Voice to parliament mean?

SINGLE

#Voice knowledge#

### [RANDOMISE ROWS]

An amendment to the constitution to include a preamble recognising prior aboriginal occupation	1
and the establishment of a parliamentary committee for native title holders.	
An elected Indigenous Australian official who would make representations to parliament and the	2
executive government regarding Indigenous Issues.	
A body comprising Indigenous Australians to be included as an amendment to the Constitution of	3
Australia and make representations to the government about policies that impact Indigenous	
people.	
Don't know/unsure [ANCHOR]	99

PREAMBLE "There shall be a body, to be called the Aboriginal and Torres Strait Islander Voice.

The Aboriginal and Torres Strait Islander Voice may make representations to the Parliament and the Executive Government of the Commonwealth on matters relating to Aboriginal and Torres Strait Islander peoples.

The Parliament shall, subject to this Constitution, have power to make laws with respect to matters relating to the Aboriginal and Torres Strait Islander Voice, including its composition, functions, powers and procedures."

Q11The Australian Government has announced that there will be a referendum held sometime between October and December this year. In the referendum you will be asked to vote, either yes or no, on the following question:

"A Proposed Law, to alter the Constitution to recognise the First Peoples of Australia by establishing an Aboriginal and Torres Strait Islander Voice.

Do you approve this proposed alteration?"

It is compulsory for Australian citizens to vote "yes" or "no" in a referendum. Even if it's a leaning at the moment, how do you currently plan to vote?

{SINGLE} #Voice Vote#

[REVERSE ORDER FOR 50%]



Yes, in support of a Voice to Parliament for Aboriginal & Torres Strait Islander people	1
No, not in support of a Voice to Parliament for Aboriginal & Torres Strait Islander people	2

Q12How certain or uncertain do you feel about your decision to vote [INSERT "YES" IF 1 (Yes) AT Q11, "NO" IF 2(NO) AT Q11] in the referendum?

{SINGLE}

Very certain	
Somewhat certain	( ( 2 ) )
Neither certain nor uncertain	3
Somewhat uncertain	(()) 4
Very uncertain	5

### 8. CRIME AND SAFETY

In this section we would like to ask you about your views about crime and safety in Queensland.

#### ASK ALL

Q13Please indicate your top three primary sources for information on safety and crime? {MAX 3 RESPONSES}

[RANDOMISE ORDER]

Personal experience	1
Word of mouth/information from other people	2
Metro/national newspapers	3
Local newspapers	4
Television news	5
Radio news	6
Talkback radio	7
Social media (Facebook, Instagram, Twitter, TikTok)	8
Other internet news source	9
The police or police operated website/social media	10
Other [OTHER SPECIFY]	96
None of these [ANCHOR] [EXCLUSIVE]	97
Don't know [ANCHOR] [EXCLUSIVE]	99

Q14 In the past 12 months, have you, or someone in your household, been a victim of crime in your community? **{SINGLE}** 

Yes	1	
No	2	
Don't know	99	

Q15How satisfied or dissatisfied are you with the way in which local crime and anti-social behaviour are dealt with by...

{SINGLE}



### #CRIME#

### [RANDOMISE ROWS, REVERSE COLUMNS FOR 50%]

### **DISPLAY AS CAROUSEL**

		Very satisfied	Fairly satisfied	Neither satisfied nor dissatisfied	Fairly dissatisfied	Very dissatisfied	Don't know
1	The local police	1	2	3	4	5	99
2	Courts	1	2	3	4	5	99
3	Queensland government	1	2	3	4	5	99

Q16Please indicate to what extent do you agree or disagree with the following statements. {SINGLE RESPONSE PER ROW}

[RANDOMISE ROWS, REVERSE COLUMNS FOR 50%]

### **DISPLAY AS CAROUSEL**

		Strongl y Agree	Somewhat Agree	Neither agree nor disagree	Somewhat Disagree	Strongly Disagree	Don't know
1	I generally feel safe in my community	1	2	3	4	5	99
2	Crime is an issue in my community	1	2	3	4	5	99
3	I feel safe going out at night in my community	1	2	3	4	5	99
4	I am confident I know what to look out for to avoid being a victim of online scams or fraud	1	2	3	4	5	99

Q17 Reflecting on the last 12 months, please indicate whether you think each of the following has increased or decreased in your community:

**{SINGLE RESPONSE PER ROW}** 

[RANDOMISE ROWS, REVERSE COLUMNS FOR 50%]

### **DISPLAY AS CAROUSEL**

		Decreased significantly	Decreased somewhat	Stayed the same	Increased somewhat	Increased significantly	Don't know
1	The level of crime	1	2	3	4	5	99
2	The visibility of police	1	2	3	4	5	99

Q18What demographic do you believe is most commonly associated with criminal activity in your community? {SINGLE}

### [REVERSE ROWS FOR 50%]]

Young offenders (10 - 17 years)	1
Adults (18 to 75 years)	2
Elderly population (75 years or older)	3
Don't know [ANCHOR]	99



Q19What type of crime do you feel is more of a problem in your community? {SINGLE}

### [RANDOMISE ORDER]

Property crimes such as break-ins, vandalism and theft	1
Violent crimes such as murder, assault (including sexual assault) and armed robbery	2
Drug-related criminal offences	3
Domestic violence	4
Traffic and motor vehicle offences	5
Gang-related offences	6
Other [SPECIFY] [ANCHOR]	96
I don't feel that crime is a problem in my community [ANCHOR]	7
Don't know [ANCHOR]	99

Q20Thinking about the reasons that may cause people to commit crimes, what do you think is the most common reason?

Please rank the top three (1 being the most common reason).

{MULTIPLE}

### [RANDOMISE ORDER]

		Select 1 <sup>st</sup> , 2 <sup>nd</sup> and 3 <sup>rd</sup> ]
1	Unemployment	
2	Underemployment	(5)
3	Poverty	>
4	Drug use	
5	Lenient sentencing of criminals	
6	Lack of supervision of minors	
7	Breakdown of family	
8	Poor/lack of education	
9	Poor parenting	
96	Other [SPECIFY] [ANCHOR]	
97	None of these [ANCHOR] [EXCLUSIVE]	
99	Don't know [ANCHOR] [EXCLUSIVE]	

#### 

ASK ALL

Q21To what extent are you concerned about the impact of climate change on the future of Queensland?

[REVERSE ROWS FOR 50%]



Very concerned	1
Fairly concerned	2
A little concerned	3
Not at all concerned	4
don't know enough about climate change [ANCHOR]	5
don't believe climate change is occurring [ANCHOR]	( )5)

### ASK IF SQ3A = 1 (SEQ)

Q47. This question asks you about **purified recycled water** (wastewater punited to a quality that exceeds current drinking water standards and can be used to replenish Wivenhoe Dam or other existing water supplies).

To what extent do you agree or disagree with the following statements about purified recycled water?

### [REVERSE ROWS FOR 50%]

		Strongly Agree	Somewhat Agree	Neither agree nor disagree	Somewhat Disagree	Strongly Disagree	Don't know
1	Purified recycled water is a	1	Z	3	4	5	99
	sustainable source of quality drinking water		93) ×				
2	Purified recycled water is treated to a	1	2	3	4	<mark>5</mark>	99
	level of quality that exceeds current drinking water standards before it is						
	piped to replenish Wivenhoe Dam						
3	Using purified recycled water to	1	2	3	4	5	99
	replenish the drinking water supply in						
	Wivenhoe Dam makes sense during						
	times of drought		_				
4	Using purified recycled wa	1	2	3	<mark>4</mark>	<mark>5</mark>	99
	replenish the drinking water supply in Wivenhoe Dam outside of arought						
	makes sense to me						
5	I would be comfortable d'inking	1	2	<mark>3</mark>	4	<mark>5</mark>	99
	purified recycled V-/cer						
6	l would be comictable brushing my	1	2	<mark>3</mark>	4	<mark>5</mark>	99
	teeth with purities recycled water						
7	If South East Queensland were to	1	2	<mark>3</mark>	4	<b>5</b>	<mark>99</mark>
	experience a drought in the next 2-3 years. I would be comfortable with						
	purified recycled water being added						
	to my drinking water supply (via						
	Wivenhoe Dam).						



Q22Please rate how responsible you think each group below is for leading a reduction in carbon emissions.

(SINGLE RESPONSE PER ROW)

[RANDOMISE ROWS, REVERSE COLUMNS FOR 50%]

### **DISPLAY AS CAROUSEL**

		Very responsibl e	Moderatel y responsibl e	Somewhat responsibl e	Slightly responsible	Not responsibl e at all	Don't know
1	Federal Government	1	2	3	4	5	99
2	Large companies	1	2	3	4	5	99
3	State Government	1	2	3	4	5	99
4	Individuals	1	2	3	4	5	99
5	Small and medium sized business	1	2	3	1	5	99
6	Local Government / Council	1	2	3	4	5	99

### ASK ALL

Renewable energy is produced using natural resources that are constantly replaced and never run out (e.g., solar power, wind power, hydropower, battery technology).

What role(s) do you think the Queensland Government should אוני in supporting the growth of renewable energy in Queensland? Please select all that apply.

{MUTIPLE}

#RENEWABLEGROWTH#

### [RANDOMISE ROWS]

Provide funding to encourage new renewable energy products being developed	1
Investing in renewables infrastructure projects	2
Developing policy, targets and legislation	3
Encouraging foreign investment into key renewables projects	4
Making government land available to private operators for renewable projects	5
Educating Queenslanders on what will be required to switch to renewables	6
Grants or contributions toward households and businesses adopting renewable energy	7
Encouraging businesses to invest in key renewables projects in Queensland	8
Protect regional communities from any impacts from the transition to renewable energy and low-carbon emissions	9
Developing new industries like renewable hydrogen	10
Supporting the manufacture of renewable energy components	11
None of the acove [ANCHOR] [EXCLUSIVE]	97
Dor't know [ANCHOR] [EXCLUSIVE]	99

### **ASK ALL**

Q24Please indicate to what extent do you agree or disagree with the following statements.

**{SINGLE RESPONSE PER ROW}** 

[RANDOMISE ROWS, REVERSE COLUMNS FOR 50%]



### DISPLAY AS CAROUSEL

		Strongly Agree	Somewhat Agree	Neither agree nor disagree	Somewhat Disagree	Strongly Disagree	Don't know
1	I support the Queensland Government's renewable energy target of 70% by 2032 and 80% by 2035.	1	2	3	4	5	99
2	I support the Queensland Government's approach to charging mining companies more when commodity prices are higher.	1	2	3	1	5	99
3	I believe that renewable energy sources (e.g., wind, solar, hydrogen) will reduce electricity bills in the future.	1	2	3	4	5	99
4	I believe there are economic benefits in taking up renewable energy.	1	2	3	4	5	99

### **ASK ALL**

Q25 Some people try to reduce their impact on climate change by making changes to their lifestyle or the goods and services they purchase.

For each, please indicate whether you have done this, are considering this, or are not going to do this. Please select 'Not applicable to me / my household' if you do not have to make decisions about the topic.

{SINGLE RESPONSE PER ROW}

#Energy grid #

[RANDOMISE ROWS]
DISPLAY AS CAROUSEL

		Have done this already	Intend to do this	Undecided	Would not do this	Have not considered	Not applicable to me / my household
1	Purchasing household energy from renewable sources (e.g. 'green' energy)	1	2	3	4	5	95
2	Paying extra to offset carbon emission from air travel	1	2	3	4	5	95
3	Installing solar panels, or buying a home that has solar panels installed	1	2	3	4	5	95
4 <	Making my home more energy efficient (e.g. insulation, double glazing etc)	1	2	3	4	5	95
5	Buying or using an electric vehicle	1	2	3	4	5	95
6	Walking or cycling more	1	2	3	4	5	95
7	Supporting sustainable businesses including in your local community	1	2	3	4	5	95



### 10. PLANNING FOR THE FUTURE

### **ASK ALL**

Q26 In this next question we would like to ask you about your views on the government's role in planning for the future in Queensland. Please indicate to what extent do you agree or disagree with the following statements. {SINGLE RESPONSE PER ROW}

[RANDOMISE ROWS, REVERSE COLUMNS FOR 50%]

**DISPLAY AS CAROUSEL** 

				^	~		
		Strongly Agree	Somewhat Agree	Neither agree nor disagree	Somewhat Disagree	Strongly Disagree	Don't know
1	The Olympics are a good idea for Brisbane	1	2 <	3	4	5	99
2	Queensland's population is growing. To plan for this growth, we require more infrastructure to support this growth.	1	2	3	4	5	99
3	By planning well, we can ensure the community has the infrastructure and services it needs to maintain Queensland's great lifestyle.	1	2	3	4	5	99
4	To ensure everyone has access to housing, we need to re-think the type of housing and the block sizes we live on.		2	3	4	5	99
5	Infrastructure is being delivered at the pace needed to keep up with Queensland's growth.	<u>(5)</u>	2	3	4	5	99
6	Growth is good for me and my local community.	1	2	3	4	5	99
7	To improve local infrastructure, we accept there will be short term disruption and inconvenience.	1	2	3	4	5	99

## 11. HEALTH AND WELLBEING

In this next section we would like to understand how you feel about personal areas of your life.



### **ASK ALL**

Q27 How satisfied or dissatisfied are you with the following aspects of your personal life? {SINGLE RESPONSE PER ROW}

[RANDOMISE ROWS, REVERSE COLUMNS FOR 50%]

### **DISPLAY AS CAROUSEL**

		Very satisfied	Fairly satisfied	Neither satisfied nor dissatisfied	Fairly dissatisfied	Very dissatisfied	Not applicable to me
1	Your standard of living	1	2	3	4	5	-2
2	Your health	1	2	3	4	5	-2
3	What you are achieving in life	1	2	3	4	5	-2
4	Your personal relationships	1	2	3	4	5	-2
5	How safe you feel	1	2	3	4	5	-2
6	Feeling part of your community	1	2	3	4	5	-2
7	Your future security	1	2	3	4	5	-2

Q28Please indicate to what extent do you agree or disagree with the following statements.

**{SINGLE RESPONSE PER ROW}** 

[RANDOMISE ROWS, REVERSE COLUMNS FOR 50%]

### **DISPLAY AS CAROUSEL**

		Strongly Agree	Somewhat Agree	Neither agree nor disagree	Somewhat Disagree	Strongly Disagree	Don't know
1	I have access to quality healthcare	1	2	3	4	5	99
2	I can afford healthcare services when I need it	1	2	3	4	5	99
3	I am satisfied with healthcare options in my local area	P	2	3	4	5	99

### **ASK ALL**

Q29Below are some issues facing the health care system. Please select up to three items that are most important to you.

{MAX 3 RESPONSES}

#Top healthcare issue#

### [RANDOMISE ROWS]

Access to an ambulance	1
Emergency department wait times	2
Elective surgery wait times	3
Number of hospital beds	4
Enough medical workers in your area/ hospital	5
Access to a GP when I need one	6
Access to an outpatients specialist appointment	7

DPC tracker 23-24



Access to mental health facilities	8
Health support in the home	9
Out of pocket medical expenses	10
Access to maternity services	11
Other [SPECIFY] [ANCHOR]	96
Don't know [ANCHOR] [EXCLUSIVE]	99

### ASK ALL \* Bring back in Wave 6

Q30 In the past 12 months, have you or an immediate family member attended a Queensland public hospital emergency department for medical care/treatment?

Yes
No
Don't know

### <ASK IF Q30=1>

Q31What was your main reason for attending a Queensland public hospital emergency department for medical care/treatment?

**{SINGLE}** 

### [RANDOMISE ROWS]

Accident or injury	1
A new health problem	2
An ongoing health condition or concern	3
Other [SPECIFY] [ANCHOR]	96
Prefer not to say [ANCHOR] [EXCLUSIVE]	98

### <ASK IF Q30=1>

Q32. Overall, how would you rate the care you received?

(SINGLE)

### [RANDOMISE ROWS]

Excellent	1
EXCEILENT	1
Very good	2
Good	3
Fair	4
Poer	5
Prefer not to say [ANCHOR] [EXCLUSIVE]	98

### **ASK ALL**

Q33 How many times in the past twelve (12) months did you visit a GP, clinic, or other health care place, other than an Emergency Department, to get medical care or advice about your health?



(SINGLE)

None	0
1	1
2	2
3	3
4	4
5 – 9	5
10+	6
Prefer not to say [ANCHOR] [EXCLUSIVE]	98
Don't know [ANCHOR] [EXCLUSIVE]	99

### 12. DEMOGRAPHICS

Q34 Which of these best describes your employment status? Please select the one that best describes your situation.

{SINGLE}

#Employment#

Full time paid work	1
Part-time / casual paid work	2
Self-employed	3
Home duties	4
Studying	5
Looking for work	6
Retired	7
Permanently ill/unable to work	8
Other [SPECIFY]	96

Q35What is the highest level of education that you have completed? *Please select one only* {SINGLE}

#Education#

Postgraduate degree (honours, Masters, PhD)	13
Graduate diploma or graduate certificate	12
Bachelor Degree (undergraduate)	11
Advanced diploma or diploma	10
Certificate level IV	9
Certificate level III	8
Year 12	7
Year 11	6
Year 10	5
Certificate level II	4



Certificate level I	3
Year 9 or below	2
No educational attainment	1
Prefer not to say	98

### **ASK ALL**

Q36What is your approximate **annual household** income before tax? That is, the combined income of all members of your household

{SINGLE}

#HouseholdIncome#

\$1 - \$499 per week		1
(\$1,000 - \$25,999 per year)	$\nearrow$	
\$500 - \$999 per week		2
(\$26,000 - \$51,999 per year)		
\$1,000 - \$1,999 per week		3
(\$52,000 - \$103,999 per year)		
\$2,000 - \$3,999 per week		4
(\$104,000 - \$207,999 per year)		
\$4,000 - \$7,999 per week		5
(\$208,000 - \$415,999 per year)		
\$8,000 or more per week		6
(\$416,000 or more per year)		
I/We do not receive an income		95
Don't know	OP	99
Prefer not to say		98

### **ASK ALL**

Q37Do you identify as a person of Aboriginal or Torres Strait Islander descent? {SINGLE RESPONSE}

#FN#

Yes – Aboriginal only	1
Yes - Torres Strait Islander only	2
Yes – Both Aboriginal and Torres Strait Islander	3
No	4
Prefer not to say	98

### ASK ALL

Q38Do you speak a language other than English at home?

{SINGLE RESPONSE}

#CALD#

Yes [SPECIFY LANGUAGE]	1
No	2
Prefer not to say	98



### **NOT COMPULSORY**

Q45. Do you have any other comments about the survey? {OPEN ENDER}

We would like to thank you for taking the time to complete the survey, your opinions and responses are extremely important to us.

This survey was conducted by Ipsos on behalf of the Queensland Department of Premier and Cabinet.



Subject: FW: DPC Tracking - wave 4 questionnaire Date: Tuesday, 12 September 2023 12:57:40 PM **Attachments:** image001.png image002.png image003.png image004.png image005.png 23-034653-01 DPC Longitudinal Research W4.docx Hi Michelle Do you have any changes to wave 4? I don't have any. Please let me know by Wednesday so we can finalise with loos by the end of the week. Many thanks **Emmy Emmy Kubainski** s.73 Irrelevant **W** 07 3003 9145 **M** From: Sent: Tuesday, September 12, 2023 11:28 AM To: Emmy Kubainski <emmy.kubainski@premiers.qld.gov.au>; Michelle Wellington (DPC) <michelle.wellington@premiers.qld.gov.au> Cc: Subject: DPC Tracking - wave 4 questionnaire Hi Emmy and Michelle, I've attached a clean version of the questionnaire – please add any changes/updates you'd like for wave 4. Cheers, Research Executive **Public Affairs** image005 Level 3. 201 Leichhardt Street 4000 Spring Hill, QLD Australia Mobile. www.ipsos.com

From:

To:

Emmy Kubainski Michelle Wellington (DPC) This office is based in Meanjin on land owned by the Turrbal people.

I pay my respects to their Elders past, present and emerging, and to their history and culture.





Job book Number	23-034653-01	
Job Name	Longitudinal Research	
Client	Queensland Department of Premier and Cabinet	
Date	07/08/23	
Version Number	2	
Authors	s.73 Irrelevant information Emmy Kubainski	

# **Objectives:**

- Gain insights about a range of issues facing everyday Queenslanders.
- Examine Queenslanders views and ongoing response to the government's updated Objectives for the Community:
  - o Good, secure jobs in our traditional and emerging industries
  - o Deliver even better services right across Queensland
  - Protect and enhance our Queensland lifestyle as we grow, including creating opportunities for First Nations Queenslanders to thrive in modern Queensland.
- Identify any issues, concerns and/or potential barriers to success to future policy direction as the government drives its forward agenda of growth and prosperity.
- Identifying opportunities to create and sustain value for government and its stakeholders with insights that
  may help inform and/or enable policies/programs/services to be tailored and targeted to the needs of the
  community.

# **Questionnaire Map:**

1.	SCREENER QUESTIONS	5
2.	General perceptions of Queensland	8
3.	Cost of living	10
4.	Housing	12
5.	Finances and Economy	13
6.	Education	13
7.	First Nations	14
8.	Crime and Safety	15
9.	Energy and Environment	17
10.	Planning for the future	20
11.	Health and wellbeing	21
12.	DEMOGRAPHICS	23


### Sample Requirements:

N=1,200 Queensland residents aged 18+

# Quotas:



TOTAL	n=1,200
GENDER	
Female	612
Male	588
AGE	
18-29	243
30-54	517
55+	440
REGION	MIN
South East Qld	440
North Qld	150
Far North Qld	150
Wide Bay	120
Darling Downs	120
Central Qld	120
West Queensland / Outback	20



# Key:

		7.
Name and Label	##	i.e. #\$Q3i. Age#
Question type	{}}	LE. (SINGLE)
		{MULTIPLE}
		{INTEGER (RANGE 16-64)}
	4	{DECIMAL (RANGE 16.5 - 63.5)}
		{TEXT (RANGE 10-20)}
Question Filter/Routing	<>	I.E. < ASK IF Q1 = 1>
Programming instructions		I.E. [ RANDOMISE STATEMENTS]
Changes	HIGHLIGHT	CHANGED
	<b>(</b> ()	ADDED
		REMOVED
(10)		OLD QUESTION

# 'Other category' variables:

VARIABLE	VALUE
Other (please specify)	96
None of these	97
Prefer not to say	98
Not sure/Don't know	99
Question not applicable	95



# **Changes:**

Wave	Added	Changed / updated	Removed
2	SQ6, Q39, Q40, Q41	Q33 (added code 0) Q9 (added codes 4 & 5, updated logic)	Q10
3	Q42, Q43, Q44, Q45		Q3, Q21-25, Q30-33



#### Introduction

#### [STANDARD SHORT INTRODUCTION]

#### Begin the survey

<BUTTON LINK TO 'Your Privacy'>

We would like you to take part in a survey about a range of issues facing Queenslanders. losos is conducting this survey on behalf of the Queensland Government.

The survey asks about your experiences and opinions, in relation to current issues facing Queenslanders. The answers you give help the Queensland Government to better understand and plan for the needs of Queenslanders.

The survey will take around 15 minutes to complete depending on your answers. You can stop at any time (by closing your window) and resume later (by re-clicking the link in your invitation email).

Your responses will be anonymous, and end-users of the research will not be able to identify you in the data unless you indicate otherwise at the end of the survey. The information you provide will only be used for research purposes.

For more information about your privacy please click HERE <a href="https://www.ipsos.com/en-au/privacy-aus">https://www.ipsos.com/en-au/privacy-aus</a>

To change an answer for questions with a single choice, click on a different button. For questions with multiple choices (tick boxes), click again on your original answer to clear the box and make a new choice. Sometimes you will need to scroil across or down the page to see all of the possible answers.

To begin the survey click the 'NEXT' button below.

ONLY HAVE NEXT BUTTON
NO STOP OR PREVIOUS BUTTONS

IF RESPONDENT CLICKS NEXT AT ANY POINT IN SURVEY, WITHOUT ENTERING A RESPONSE, SHOW BELOW POP-UP TEXT BOX:

#### **Termination script:**

Thank you for agreeing to take part in the survey. Unfortunately, you are not one of the people we are looking for in this survey, but we appreciate your time.

------[TERMINATION TEXT] ------

DPC tracker 23-24

© 2023 Ipsos Public Affairs

4



# 1. SCREENER QUESTIONS

**SQ1** Which of the following best describes how you think of yourself?

**{SINGLE RESPONSE}** 

#SQ1 Gender#

Male	1	CONTINUE
Female	2	CONTINUE
In another way	3	CONTINUE
Prefer not to say	98	CONTINUE

-[NEW SCREEN] -

SQ2	YEAR/MONTH.	What is	your	date d	of birt	h?
((/////////						

{VALUE}

#SQ2 Age#

T YEAF
--------

1910	1910
_	

MONTH

- \_1 January\_2 February
- 4 April
- 5 May

- \_8 August
- \_9 September
- \_11 November
- \_12 December

( )

[IF UNDER 18 TERMINATE. OTHERWISE, CONTINUE.]
[RECORD AGE INTO THE FOLLOWING HIDDEN SCALE]

17 years or under	2 [TERMINATE]
18-29 years	3
30-39 years	4
40-49 years	5
50-59 years	6
60+ years	7



[NEW SCREEN]
SQ3 And what is the postcode where you live? {SINGLE RESPONSE} #SQ3 Geography#
[RECRUIT TO QUOTA, TERMINATE IF NOT QUEENSLAND]
[RECORD REGION INTO THE FOLLOWING HIDDEN SCALE FROM POSTCODE]
SQ3a Region
SEQ 1
ROQ 2

[RECORD REGION INTO THE FOLLOWING HIDDEN SCALE FROM POSTCODE]

		SQ3b Region
South East Qld		1
North Qld		2
Far North Qld		3
Wide Bay		4
Darling Downs		5
Central Qld	. (7/\)	6
West Queensland / Outback		7

**SQ4.** Which of the following best describes your household? {SINGLE}

#HouseholdComposition#

I live with my parent(s)	1
I live with friends/strangers	2
I live alone	3
I live with my partner	4
I live with my partner and child(ren)	5
I am a single parent and live with my child(ren)	6
I live with my partner and child(ren) and other family	7
I live with my child(ren) and other family	8
Other household type [SPECIFY]	96
Prefer not to say	98

#### <ASK IF SQ4 = 5-8>

**SQ5.** You mentioned that you live with your child(ren). How old are they? *Please select all ages that apply.* {MULTIPLE}

#Childage#



Under 5 years	1
5-11 years	2
12-17 years	3
18+ years	4
Prefer not to say [ANCHOR] [EXCLUSIVE]	98

**SQ6.** The following question is to verify that you are a real person. Please select the image displaying a traffic light.

{SINGLE} #Validation#

### [RANDOMISE. DISPLAY IMAGES AS CODES]

Code 1	_ </th <th>1 [TERMINATE]</th>	1 [TERMINATE]
Code 2		2 [TERMINATE]
Code 3		3 [TERMINATE]
Code 4		4 [TERMINATE]
Code 5		5 [CONTINUE]
Code 6	$\sim$	6 [TERMINATE]
Couldn't see images		7 [TERMINATE]



# 2. GENERAL PERCEPTIONS OF QUEENSLAND

Q1 From the following list, please select the top three most important issues facing you or your household at the moment.

{MAX 3 RESPONSES}

**#PRIORITIES #** 

#### [RANDOMISE ORDER]

Cost of living	1
Housing availability and affordability	2
Access to affordable and quality healthcare	3
Crime and safety	4
Finding a job that meets your financial needs	5
Social cohesion (e.g. acceptance of multiculturalism, religious groups living in harmony etc)	6
Personal wellbeing	7
Having a government that serves the needs of Queenslanders	8
Building infrastructure such as schools, hospitals, public housing and roads	9
Recognition of First Nations	10
Support for the local economy and small business	11
Access to affordable and reliable public transport	12
Access to education and training	13
Climate change	14
Natural disasters (bushfires, flood and drought)	15
Other [OTHER SPECIFY]	96
None of these [ANCHOR] [EXCLUSIVE]	97
Don't know [ANCHOR] [EXCLUSIVE]	99

#### **ASK ALL**

Q2 How satisfied or dissatisfied are you with the Queensland State Government's performance in each of the following areas?

**{SINGLE PER ROW}** 

#Governmentperformance#

[RANDOMISE ROWS, REVERSE COLUMNS FOR 50%]

**DISPLAY AS CAROUSEL** 

<		Very satisfied	Fairly satisfied	Neither satisfied nor dissatisfied	Fairly dissatisfied	Very dissatisfied	Don't know
1	Easing the cost of living	1	2	3	4	5	99
2	Making housing more affordable	1	2	3	4	5	99
3	Making more homes and land available	1	2	3	4	5	99



4	Delivering quality healthcare services	1	2	3	4	5	99
5	Delivering quality education and training	1	2	3	4	5	99
6	Being a trustworthy government	1	2	3	4	5	99
7	Managing population and economic growth	1	2	3	4	5	99
8	Creating jobs for Queenslanders	1	2	3	4	5	99
9	Maintaining a quality lifestyle for Queenslanders	1	2	3	4	5	99
10	Building local infrastructure (such as schools, hospitals, public housing and roads)	1	2	3	<u>a</u>	5	99
11	Managing natural disaster and emergency preparedness	1	2	3	4	5	99
12	Tackling climate change	1	2	3	4	5	99
13	Tackling crime	1	2	3	4	5	99

#### **ASK ALL**

Q42.In general, how optimistic or pessimistic are you about the future of:

{SINGLE PER ROW}

[RANDOMISE ROWS, REVERSE COLUMNS FOR 50%]

		Very optimistic	Fairly optimistic	Neither optimistic	Fairly pessimistic	Very pessimistic	Don't know
				nor pessimistic			
1	Australia	1	2	3	4	5	99
2	Queensland	N)	2	3	4	5	99
3	Your region	1	2	3	4	5	99

# Q3 To what extent do you agree or disagree that Queensland is headed in the right direction?

{SINGLE}

[REVERSE ROWS FOR 50%]

Strongly Agree	1
Somewhat Agree	2
Neither agree nor disagree	3
Somewhat Disagree	4
Strongly Disagree	5
Don't know [ANCHOR]	99



### 3. COST OF LIVING

Q4 How concerned are you about the rising cost of living?

**{SINGLE RESPONSE}** #Cost of living #

[REVERSE 1-4 FOR 50%]

Very concerned	1
Fairly concerned	2
A little concerned	3
Not at all concerned	4
Don't know [ANCHOR] [EXCLUSIVE]	99

#### **ASK ALL**

Q5 Below is a list of issues that are impacted by the rising costs of living. Which **three** of the following issues affect you the most?

{MAX THREE RESPONSES}

#Cost of living issues#

#### [RANDOMISE]

Fuel prices	1
Weekly groceries	2
Paying rent	3
Mortgage repayments	4
Childcare costs	5
Going on holidays	6
School fees	7
Eating out	8
Insurance	9
Utility payments such as electricity and water	10
Other [SPECIFY] [ANCHOR]	96
Don't know [ANCHOR] [EXCLUSIVE]	99

#### **ASK ALL**

Q39. Please select up to three items from the following list that you believe have contributed the most to the rising cost of living.

{MAX 3 RESPONSES}

[RANDOMISE]

Climate change	1
War in Ukraine	2
Housing pressures	3
Natural disasters	4
Federal Government policies	5



State Government policies	6
Low unemployment	7
Overseas markets	8
Other [SPECIFY] [ANCHOR]	96
Don't know [ANCHOR] [EXCLUSIVE]	99

**Q43.** When it comes to easing the cost of living, which level of government do you believe has most responsibility for providing assistance for:

{SINGLE PER ROW}

[RANDOMISE ROWS, REVERSE COLUMNS FOR 50%]

**DISPLAY AS CAROUSEL** 

		Local Government	State Government	Federal Government	Don't know
1	Fuel prices	1 /	2	3	99
2	Weekly groceries	1	2	3	99
3	Rental assistance	1 (()	2	3	99
4	Housing affordability	1	2	3	99
5	Housing availability	45	2	3	99
6	Childcare costs		2	3	99
7	Utility payments (e.g., electricity, water)	4	2	3	99
8	Help with the cost of schooling	<b>○</b> P1	2	3	99
9	Public transport	1	2	3	99
10	Sport and recreation	1	2	3	99
11	Medical and disability support	1	2	3	99
12	Motor vehicle / registration and licencing	1	2	3	99

Q44. Please rate the extent to which you agree or disagree with the following statements:

{SINGLE PER ROW}

[RANDOMISE ROWS, REVERSE COLUMNS FOR 50%]

DISPLAY AS CAROUSEL

		Strongly Agree	Somewhat Agree	Neither agree nor disagree	Somewhat Disagree	Strongly Disagree	
1	I can regularly afford to pay my bills.	1	2	3	4	5	99
2	I can regularly afford to buy groceries.	1	2	3	4	5	99
4	I am still able to put money aside for savings despite the rising cost of living.	1	2	3	4	5	99



**Q46**. Have you sought government assistance to respond to cost-of-living pressures within the last 12 months? {SINGLE}

Yes	1
No	2
Don't know	99

## 4. HOUSING

In this next section we would like to ask you about your views on housing in Queensland.

#### **ASK ALL**

Q6 How do you feel about your current housing situation? (SINGLE)

Very secure		1
Fairly secure		2
Neither secure nor insecure	(0)-	3
Fairly insecure		4
Very insecure	<i>A</i> ?	5
Don't know [ANCHOR] [EXCLUSIVE]		99

#### **ASK ALL**

Q7 Whether you have a mortgage or are paying for a private rental, which statement best applies to you? {SINGLE}

**#HOUSING COSTS#** 

My mortgage/rent payment is equal to or less than 30% of the household income	1
My mortgage/rent payment is greater than 30% of the household income	2
I don't have mortgage or rent payments	3
Don't know [ANCHOR] [EXCLUSIVE]	99

#### **ASK ALL**

**Q40.** Please select up to three items from the following list that you believe have contributed the most to the housing shortage.

[RANDOMISE]

Rising interest rates	1
Lack of government investment in housing	2
Government rules and regulations (e.g., around construction, tiny homes, investment tax benefits)	3
Increase in short term holiday letting services (e.g., Airbnb)	4
Vacant homes not being offered for rent	5
Investors buying multiple properties	6



Slower construction due to materials shortage	7
Lack of land supply	8
Lack of properties being built	9
Increases in migration to Queensland	10
Natural disasters (e.g., fire and flood)	11
Lack of acceptance of medium/high density housing	12
Other [SPECIFY] [ANCHOR]	96
Don't know [ANCHOR] [EXCLUSIVE]	99

### 5. FINANCES AND ECONOMY

#### **ASK ALL**

Q8 Do you think your personal financial circumstances have gotten beffer, worse or stayed the same, compared to this time last year?

{SINGLE}

#FINANCIALCHANGE#

#### [REVERSE ROWS 1-3 FOR 50%]

Gotten better		1
Gotten worse	~ ( <i>V</i> / <i>S</i> )	2
Stayed the same		3
Don't know [ANCHOR]		99

#### ASK ALL

**Q41.** Are you aware of the Queensland Government \$550 cost of living energy rebate announced in the recent State budget?

{SINGLE}

Yes		1
No	(%)	2
Don't know		99

# 6. EDUCATION

Q9 Please indicate to what extent do you agree or disagree with the following statements. {SINGLE RESPONSE PER ROW}

[RANDOMISE ROWS, REVERSE COLUMNS FOR 50%]

**DISPLAY AS CAROUSEL** 

Strongly Agree	Somewhat Agree	Neither agree nor	Somewhat Disagree	Strongly Disagree	Don't know
		disagree			



1	<a <a="" href="&lt;a href=">a href="<a <a="" href="&lt;a&gt;a href=">a href="<a <a="" href="&lt;a&gt;a href=">a href="<a <a="" href="&lt;a&gt;a href=">a href="<a>a href="</a></a></a></a></a></a></a></a></a></a></a></a></a></a></a></a></a></a></a></a></a></a></a></a></a></a></a></a></a></a></a></a></a></a></a></a></a></a></a></a></a></a></a></a></a></a></a></a></a></a></a></a></a></a></a></a></a></a></a></a></a></a></a></a></a></a></a></a></a></a></a></a></a></a></a></a></a></a></a></a></a></a></a></a></a></a></a></a></a></a></a></a></a></a></a></a></a></a></a></a></a></a></a></a></a></a></a></a></a></a></a></a></a></a></a></a></a></a></a></a></a></a></a></a></a></a></a></a></a></a></a></a></a></a></a>	1	2	3	4	5	99
2	I have access to development and training opportunities in my local area	1	2	3	4	5	99
3	<a>ASK IF CODE 2 or 3 AT SQ5 (children aged 5-17)&gt; I am satisfied with education options in my local area</a>	1	2	3	4	5	99
4	Training and development opportunities in my local area have helped me get a job or improve my employment status	1	2	3	4	5	99
5	Training and development opportunities in my local area are relevant to the jobs available nearby	1	2	3	4	5	99

#### 7. FIRST NATIONS

#### <ASK ALL>

Q10To the best of your knowledge, what does an Indigenous Voice to parliament mean?

SINGLE

#Voice knowledge#

#### [RANDOMISE ROWS]

An amendment to the constitution to include a preamble recognising prior aboriginal occupation	1
and the establishment of a parliamentary committee for native title holders.	
An elected Indigenous Australian official who would make representations to parliament and the	2
executive government regarding Indigenous Issues.	
A body comprising Indigenous Australians to be included as an amendment to the Constitution of	3
Australia and make representations to the government about policies that impact Indigenous	
people.	
Don't know/unsure [ANCHOR]	99

PREAMBLE "There shall be a body, to be called the Aboriginal and Torres Strait Islander Voice.

The Aboriginal and Torres Strait Islander Voice may make representations to the Parliament and the Executive Government of the Commonwealth on matters relating to Aboriginal and Torres Strait Islander peoples.

The Parliament shall, subject to this Constitution, have power to make laws with respect to matters relating to the Aboriginal and Torres Strait Islander Voice, including its composition, functions, powers and procedures."

Q11The Australian Government has announced that there will be a referendum held sometime between October and December this year. In the referendum you will be asked to vote, either yes or no, on the following question:

"A Proposed Law, to alter the Constitution to recognise the First Peoples of Australia by establishing an Aboriginal and Torres Strait Islander Voice.

Do you approve this proposed alteration?"

It is compulsory for Australian citizens to vote "yes" or "no" in a referendum. Even if it's a leaning at the moment, how do you currently plan to vote?

{SINGLE} #Voice Vote#

[REVERSE ORDER FOR 50%]



Yes, in support of a Voice to Parliament for Aboriginal & Torres Strait Islander people	1
No, not in support of a Voice to Parliament for Aboriginal & Torres Strait Islander people	2

Q12How certain or uncertain do you feel about your decision to vote [INSERT "YES" IF 1 (Yes) AT Q11, "NO" IF 2(NO) AT Q11] in the referendum?

{SINGLE}

Very certain	
Somewhat certain	( ( 2 ) )
Neither certain nor uncertain	3
Somewhat uncertain	(()) 4
Very uncertain	5

#### 8. CRIME AND SAFETY

In this section we would like to ask you about your views about crime and safety in Queensland.

#### ASK ALL

Q13Please indicate your top three primary sources for information on safety and crime? {MAX 3 RESPONSES}

[RANDOMISE ORDER]

Personal experience	1
Word of mouth/information from other people	2
Metro/national newspapers	3
Local newspapers	4
Television news	5
Radio news	6
Talkback radio	7
Social media (Facebook, Instagram, Twitter, TikTok)	8
Other internet news source	9
The police or police operated website/social media	10
Other [OTHER SPECIFY]	96
None of these [ANCHOR] [EXCLUSIVE]	97
Don't know [ANCHOR] [EXCLUSIVE]	99

Q14 In the past 12 months, have you, or someone in your household, been a victim of crime in your community? **{SINGLE}** 

Yes	1
No	2
Don't know	99

Q15How satisfied or dissatisfied are you with the way in which local crime and anti-social behaviour are dealt with by...

{SINGLE}



#### #CRIME#

#### [RANDOMISE ROWS, REVERSE COLUMNS FOR 50%]

#### **DISPLAY AS CAROUSEL**

		Very satisfied	Fairly satisfied	Neither satisfied nor dissatisfied	Fairly dissatisfied	Very dissatisfied	Don't know
1	The local police	1	2	3	4	5	99
2	Courts	1	2	3	4	5	99
3	Queensland government	1	2	3	4	5	99

Q16Please indicate to what extent do you agree or disagree with the following statements. {SINGLE RESPONSE PER ROW}

[RANDOMISE ROWS, REVERSE COLUMNS FOR 50%]

#### **DISPLAY AS CAROUSEL**

		Strongl y Agree	Somewhat Agree	Neither agree nor disagree	Somewhat Disagree	Strongly Disagree	Don't know
1	I generally feel safe in my community	1	2	3	4	5	99
2	Crime is an issue in my community	1	2	3	4	5	99
3	I feel safe going out at night in my community	1	2	3	4	5	99
4	I am confident I know what to look out for to avoid being a victim of online scams or fraud	1	2	3	4	5	99

Q17 Reflecting on the last 12 months, please indicate whether you think each of the following has increased or decreased in your community:

**{SINGLE RESPONSE PER ROW}** 

[RANDOMISE ROWS, REVERSE COLUMNS FOR 50%]

#### **DISPLAY AS CAROUSEL**

		Decreased significantly	Decreased somewhat	Stayed the same	Increased somewhat	Increased significantly	Don't know
1	The level of crime	1	2	3	4	5	99
2	The visibility of police	1	2	3	4	5	99

Q18What demographic do you believe is most commonly associated with criminal activity in your community? {SINGLE}

[REVERSE ROWS FOR 50%]]

Young offenders (10 - 17 years)	1
Adults (18 to 75 years)	2
Elderly population (75 years or older)	3
Don't know [ANCHOR]	99



Q19What type of crime do you feel is more of a problem in your community? {SINGLE}

### [RANDOMISE ORDER]

Property crimes such as break-ins, vandalism and theft	1
Violent crimes such as murder, assault (including sexual assault) and armed robbery	2
Drug-related criminal offences	3
Domestic violence	4
Traffic and motor vehicle offences	5
Gang-related offences	6
Other [SPECIFY] [ANCHOR]	96
I don't feel that crime is a problem in my community [ANCHOR]	7
Don't know [ANCHOR]	99

Q20Thinking about the reasons that may cause people to commit crimes, what do you think is the most common reason?

Please rank the top three (1 being the most common reason).

{MULTIPLE}

#### [RANDOMISE ORDER]

		[Select 1st, 2nd and 3rd]
1	Unemployment	
2	Underemployment	
3	Poverty	7
4	Drug use	
5	Lenient sentencing of criminals	
6	Lack of supervision of minors	
7	Breakdown of family	
8	Poor/lack of education	
9	Poor parenting	
96	Other [SPECIFY] [ANCHOR]	
97	None of these [ANCHOR] [EXCLUSIVE]	
99	Don't know [ANCHOR] [EXCLUSIVE]	

# 9. ENERGY AND ENVIRONMENT \*BRING BACK IN WAVE 6

**ASK ALL** 

Q21To what extent are you concerned about the impact of climate change on the future of Queensland?

(SINGLE)

#Climate change #

[REVERSE ROWS FOR 50%]

DPC tracker 23-24



Fairly concerned  A little concerned	
A little concerned	cerned
	cerned
Not at all concerned	concerned
I don't know enough about climate change [ANCHOR]	ow enough about climate change [ANCHOR]
I don't believe climate change is occurring [ANCHOR]	eve climate change is occurring [ANCHOR]

Q22 Please rate how responsible you think each group below is for leading a reduction in carbon emissions.

**{SINGLE RESPONSE PER ROW}** 

[RANDOMISE ROWS, REVERSE COLUMNS FOR 50%]

#### **DISPLAY AS CAROUSEL**

		Very responsibl e	Moderatel y responsibl	Somewhat responsib!	Slightly responsible	Not responsibl e at all	Don't know
1	Federal Government	1	2	3	4	5	99
2	Large companies	1	2	3	4	5	99
3	State Government	1	2	3	4	5	99
4	Individuals	1	20//	3	4	5	99
5	Small and medium sized business	1	2	3	4	5	99
6	Local Government / Council	1	2	3	4	5	99

#### **ASK ALL**

Q23 Renewable energy is produced using natural resources that are constantly replaced and never run out (e.g., solar power, wind power, hydropower, battery technology).

What role(s) do you think the Queenskind Government should play in supporting the growth of renewable energy in Queensland? Please select all that apply.

{MUTIPLE}

#RENEWABLEGROWTH

#### [RANDOMISE ROWS

Provide funding to encourage new renewable energy products being developed	1
Investing in renewables infrastructure projects	2
Developing policy, targets and legislation	3
Encouraging foreign investment into key renewables projects	4
Making government land available to private operators for renewable projects	5
Educating Queenslanders on what will be required to switch to renewables	6
Grants or contributions toward households and businesses adopting renewable energy	7
Encouraging businesses to invest in key renewables projects in Queensland	8
Protect regional communities from any impacts from the transition to renewable energy and low-carbon emissions	9



Developing new industries like renewable hydrogen	10
Supporting the manufacture of renewable energy components	11
None of the above [ANCHOR] [EXCLUSIVE]	97
Don't know [ANCHOR] [EXCLUSIVE]	99

#### **ASK ALL**

Q24Please indicate to what extent do you agree or disagree with the following statements.

**{SINGLE RESPONSE PER ROW}** 

[RANDOMISE ROWS, REVERSE COLUMNS FOR 50%]

#### **DISPLAY AS CAROUSEL**

		Strongly Agree	Somewhat Agree	Neither agree nor disagrea	Somewhat Disagree	Strongly Disagree	Don't know
1	I support the Queensland Government's renewable energy target of 70% by 2032 and 80% by 2035.	1	2	3	4	5	99
2	I support the Queensland Government's approach to charging mining companies more when commodity prices are higher.	1	2		4	5	99
3	I believe that renewable energy sources (e.g., wind, solar, hydrogen) will reduce electricity bills in the future.	1	2	3	4	5	99
4	I believe there are economic benefits in taking up renewable energy.		2	3	4	5	99

## ASK ALL

Q25 Some people try to reduce their impact on climate change by making changes to their lifestyle or the goods and services they purchase

For each, please indicate whether you have done this, are considering this, or are not going to do this. Please select 'Not applicable to ine! 'my household' if you do not have to make decisions about the topic.

(SINGLE RESPONSE PER ROW)

#Energy grid #

[RANDOMISE ROWS] DISPLAY AS CAROUSEL

		Have done this already	Intend to do this	Undecided	Would not do this	Have not considered	Not applicable to me / my household
1	Purchasing household energy from renewable sources (e.g. 'green' energy)	1	2	3	4	5	95



2	Paying extra to offset carbon emission from air travel	1	2	3	4	5	95
3	Installing solar panels, or buying a home that has solar panels installed	1	2	3	4	5	95
4	Making my home more energy efficient (e.g. insulation, double glazing etc)	1	2	3	4	5	95
5	Buying or using an electric vehicle	1	2	3	4	√ <u>5</u>	95
6	Walking or cycling more	1	2	3	4	5	95
7	Supporting sustainable businesses including in your local community	1	2	3	4	5	95
8	Buying or consuming less to reduce waste	1	2	3	Z,	5	95

# 10. PLANNING FOR THE FUTURE

#### **ASK ALL**

Q26 In this next question we would like to ask you about your views on the government's role in **planning for the future** in Queensland. Please indicate to what extent do you agree or disagree with the following statements. **{SINGLE RESPONSE PER ROW}** 

[RANDOMISE ROWS, REVERSE COLUMNS FOR 50%]

#### **DISPLAY AS CAROUSEL**

		Strongly Agree	Somewhat Agree	Neither agree nor disagree	Somewhat Disagree	Strongly Disagree	Don't know
1	The Olympics are a good idea for Brisbane		2	3	4	5	99
2	Queensland's population is growing. To plan for this growth, we require more infrastructure to support this growth.		2	3	4	5	99
3	By planning well, we can ensure the community has the infrastructure and services it needs to maintain Queensland's great lifestyle.	1	2	3	4	5	99
4	To ensure everyone has access to housing, we need to re-think the type of housing and the block sizes we live on.	1	2	3	4	5	99
5	Infrastructure is being delivered at the pace needed to keep up with Queensland's growth.	1	2	3	4	5	99



6	Growth is good for me and my local community.	1	2	3	4	5	99
7	To improve local infrastructure, we accept there will be short term disruption and inconvenience.	1	2	3	4	5	99

## 11. HEALTH AND WELLBEING

In this next section we would like to understand how you feel about personal areas of your life.

### **ASK ALL**

Q27 How satisfied or dissatisfied are you with the following aspects of your personal life? {SINGLE RESPONSE PER ROW}

[RANDOMISE ROWS, REVERSE COLUMNS FOR 50%]

#### **DISPLAY AS CAROUSEL**

		Very satisfied	Fairly satisfied	Neither satisfied nor dissatisfied	Fairly dissatisfied	Very dissatisfied	Not applicable to me
1	Your standard of living	1	2	3	4	5	-2
2	Your health	1	2	3	4	5	-2
3	What you are achieving in life	1	2	3	4	5	-2
4	Your personal relationships	1	2	3	4	5	-2
5	How safe you feel	1	2	3	4	5	-2
6	Feeling part of your community	1	2	3	4	5	-2
7	Your future security	1	2	3	4	5	-2

Q28Please indicate to what extent do you agree or disagree with the following statements.

{SINGLE RESPONSE PER ROV/}

[RANDOMISE ROWS, REVERSE COLUMNS FOR 50%]

### **DISPLAY AS CAROUSEL**

	(75)	Strongly Agree	Somewhat Agree	Neither agree nor disagree	Somewhat Disagree	Strongly Disagree	Don't know
1	I have access to quality healthcare	1	2	3	4	5	99
2	I can afford healthcare services when I need it	1	2	3	4	5	99
3	I am satisfied with healthcare options in my local area	1	2	3	4	5	99



#### **ASK ALL**

Q29Below are some issues facing the health care system. Please select up to three items that are most important to you.

{MAX 3 RESPONSES}

#Top healthcare issue#

#### [RANDOMISE ROWS]

Access to an ambulance	$C_{\wedge}$	1
Emergency department wait times		2
Elective surgery wait times		3
Number of hospital beds		4
Enough medical workers in your area/ hospital		5
Access to a GP when I need one	<u> </u>	6
Access to an outpatients specialist appointment	$\Diamond$	7
Access to mental health facilities		8
Health support in the home		9
Out of pocket medical expenses		10
Access to maternity services		11
Other [SPECIFY] [ANCHOR]		96
Don't know [ANCHOR] [EXCLUSIVE]	<u> </u>	99

#### ASK ALL \* Bring back in Wave 6

Q30 In the past 12 months, have you or an immediate family member attended a Queensland public hospital emergency department for medical care/treatment?

{SINGLE}		
Yes	N. P.	1
No		2
Don't know		99

#### <ASK IF Q30=1>

Q31What was your main reason for attending a Queensland public hospital emergency department for medical care/treatment?

**{SINGLE}** 

[RANDOMISE ROWS]

Accident or injury	1
A new health problem	2
An origing health condition or concern	3
Other [SPECIFY] [ANCHOR]	96
Prefer not to say [ANCHOR] [EXCLUSIVE]	98



#### <ASK IF Q30=1>

Q32. Overall, how would you rate the care you received?

**{SINGLE}** 

[RANDOMISE ROWS]

Excellent	1
Very good	2
Good	3
Fair	4
Poor	5
Prefer not to say [ANCHOR] [EXCLUSIVE]	98

#### **ASK ALL**

Q33 How many times in the past twelve (12) months did you visit a GP, clinic, or other health care place, other than an Emergency Department, to get medical care or advice about your health?

()		
None		0
1		1
2		2
3		3
4	~ (7)	4
5 – 9		5
10+		6

# 12. DEMOGRAPHICS

Prefer not to say [ANCHOR] [EXCLUSIVE]

Don't know [ANCHOR] [EXCLUSIVE]

Q34 Which of these best describes your employment status? Please select the one that best describes your situation.

{SINGLE}

#Employment#

Full time paid work	1
Part-time / casual paid work	2
Self-employed /	3
Home duties	4
Studying	5
Looking for work	6
Retired	7
Permanently ill/unable to work	8
Other [SPECIFY]	96

98 99



# Q35What is the highest level of education that you have completed? *Please select one only* {SINGLE}

#Education#

Postgraduate degree (honours, Masters, PhD)	13
Graduate diploma or graduate certificate	12
Bachelor Degree (undergraduate)	11
Advanced diploma or diploma	10
Certificate level IV	9
Certificate level III	8
Year 12	7
Year 11	6
Year 10	5
Certificate level II	4
Certificate level I	3
Year 9 or below	2
No educational attainment	1
Prefer not to say	98

#### **ASK ALL**

Q36What is your approximate **annual household** income before tax? That is, the combined income of all members of your household

{SINGLE}

#HouseholdIncome#

\$1 - \$499 per week	1
(\$1,000 - \$25,999 per year)	
\$500 - \$999 per week	2
(\$26,000 - \$51,999 per year)	
\$1,000 - \$1,999 per week	3
(\$52,000 - \$103,999 per year)	
\$2,000 - \$3,999 per week	4
(\$104,000 - \$207,999 per year)	
\$4,000 - \$7,999 per week	5
(\$208,000 - \$415,999 per year)	
\$8,000 or more per week	6
(\$416,000 or more per year)	
I/We do not receive an income	95
Don't know	99
Prefer not to say	98

## **ASK ALL**

Q37Do you identify as a person of Aboriginal or Torres Strait Islander descent? {SINGLE RESPONSE} #FN#



Yes – Aboriginal only	1
Yes - Torres Strait Islander only	2
Yes – Both Aboriginal and Torres Strait Islander	3
No	4
Prefer not to say	98

#### **ASK ALL**

Q38Do you speak a language other than English at home? {SINGLE RESPONSE}

#CALD#

Yes [SPECIFY LANGUAGE]		1
No	^	2
Prefer not to say		98

#### **NOT COMPULSORY**

Q45. Do you have any other comments about the survey? **{OPEN ENDER}** 

We would like to thank you for taking the time to complete the survey, your opinions and responses are extremely important to us.

This survey was conducted by Ipsos on behalf of the Queensland Department of Premier and Cabinet.

